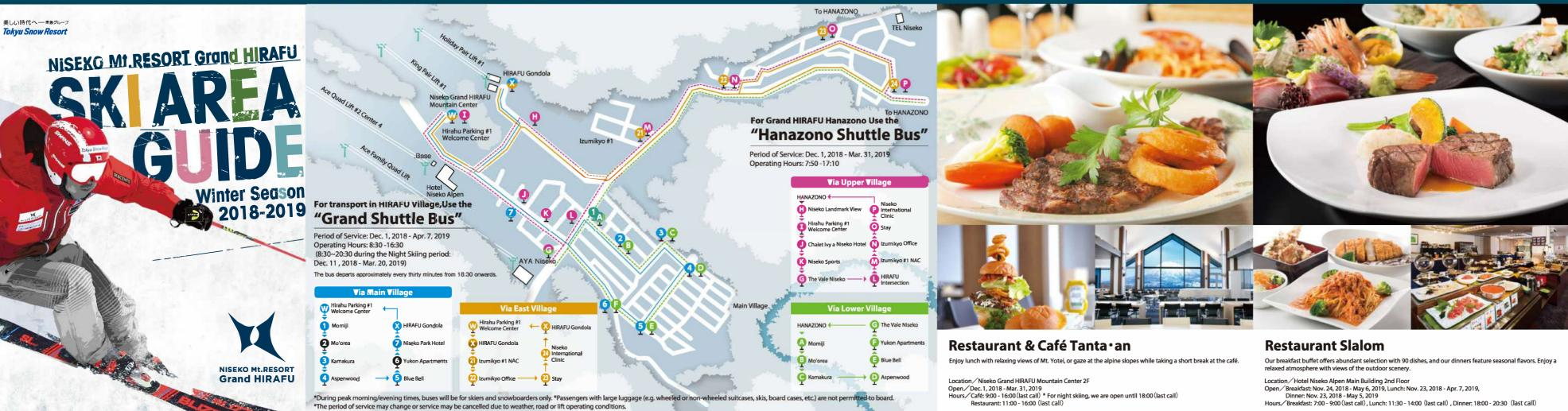
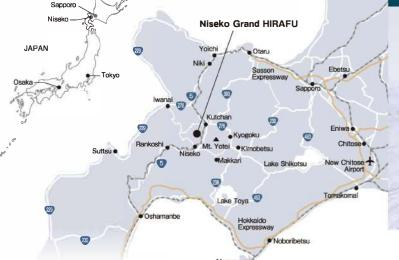
ENGLISH

Guide to Free Shuttle Buses



Snow Schools





By Car

 New Chitose Airport to Niseko; Approx. 2 hours, 10 min. via Route 276 Sapporo to Niseko: Approx. 2 hours, 10 min. via Route 230 - Otaru to Niseko Approx. 1 hour, 30 min. via Route 5 Otaru Asari to Niseko: Approx. 1 hour, 30 min. via Route 393 Yoichi to Niseko: Approx. 1 hour via Route 5 Niki to Niseko: Approx. 50 min. via Route 5

By Air Haneda Airport to New Chitose Airport: 1 hour 30 min.

Kansai International Airport to New Chitose Airport: 2 hours



Iwanai to Niseko Approx. 45 min. via Route 5 Suttsu to Niseko: Approx 1 hour, 30 min. lakodate to Niseko Approx. 3 hours via Hokkaido Expre Route 5 Tova to Niseko Approx. 1 hour 10 min. via Makkar

By JR Train

東急リゾートサービス NNEEED ROKEBSNOW 4
 なのない
 「
 「
 」
 「
 」
 「
 」
 「
 」
 」
 「
 」
 」
 「
 」
 」
 「
 」
 」
 「
 」
 」
 「
 」
 」
 「
 」
 」
 」
 「
 」
 」
 」
 、
 、
 、
 、
 、
 、
 、
 、
 、
 、
 、
 、
 、
 、
 、
 、
 、
 、
 、
 、
 、
 、
 、
 、
 、
 、
 、
 、
 、
 、
 、
 、
 、
 、
 、
 、
 、
 、
 、
 、
 、
 、
 、
 、
 、
 、
 、
 、
 、
 、
 、
 、
 、
 、
 、
 、
 、
 、
 、
 、
 、
 、
 、
 、
 、
 、
 、
 、
 、
 、
 、
 、
 、
 、
 、
 、
 、
 、
 、
 、
 、
 、
 、
 、
 、
 、
 、
 、
 、
 、
 、
 、
 、
 、
 、
 、
 、
 、
 、
 、
 、
 、
 、
 、
 、
 、
 、
 、
 、
 、
 、
 、
 、
 、
 、
 、
 、
 、
 、
 、
 、
 、
 、
 、
 、
 、
 、
 、
 、
 、
 、
 、
 、
 、
 、
 、
 、
 、
 、
 、
 、
 、
 、
 、
 、
 、
 、
 、
 、
 、
 、
 、
 、
 、
 、
 、
 、
 、
 、
 、
 、
 、
 、
 、
 、
 、
 、
 、
 、
 、
 、
 、
 、
 、
 、
 、
 、
 、
 、
 、
 、
 、
 、
 、
 、
 、
 、
 、
 、
 、
 、
 、
 、
 、
 、
 、
 、
 、
 、
 、
 、
 、
 、
 、
 、
 、
 、
 、
 、
 、
 、
 、
 、
 、
 、
 、
 、
 、
 、
 、
 、
 、
 、
 、
 、
 、
 、
 、
 、
 、
 、
 、
 、
 、
 、
 、
 、
 、
 、
 、
 、
 、
 、
 、
 、
 、
 、
 、
 、
 、
 、
 、
 、
 、
 、
 、
 、
 、
 、
 、
 、
 、
 、
 、
 、
 、
 、
 、
 、
 、
 、
 、
 、
 、
 、
 、
 、
 、
 、
 、
 、
 、
 、
 、
 、
 、
 、
 、
 、
 、
 、
 、
 、
 、
 、
 、
 、
 、
 、

apporo to Kutchan Station Via Otaru: approx. 2hours, then 15min, by taxi or 20mir by bus from Kutchan Statio

NISEKO Mt. RESORT Grand HIRAFU

204 Aza Yamada, Kutchan-cho, Abuta-gun, Hokkaido Tel. +81-136-22-0109 www.grand-hirafu.jp

Niseko Grand HIRAFU Snow School

Group Lessons SKI SNOWBOARD Reservation required - Standard course (Age 13+)

Junior course (Ages 6~12)

Special Programs Reservation required 1 day in advance. - Principal's Special Lesson

"Enjoy Niseko" Senior Tour(Japanes Only)

- Open: Nov. 23, 2018 - May 6 2019 - Group Lessons Available: Dec. 2, 2018 - Apr. 7, 2019 egistration location: .Base 1F - Inquiries: Tel. +81-136-22-0921

English Lesson Specialists

- Open: Nov. 23, 2018 - Apr. 30, 2019 Registration location: Mountain Center 1F - Inquiries: Tel. +81-136-23-2665 Email : lessons@gosnowniseko.com http://www.gosnowniseko.com

*Please see our website for further information

Grand HIRAFU Rentals.Base Shop

Travel light to Grand HIRAFU. You can enjoy the snow using the newest gear - Open: Nov. 23, 2018 - May6, 2019 lours: 8:00 - 17:00 (no more rentals after 16:00); For night skiing, we are open until 21:00 (no more rentals after 20:00) Inquiries: Tel. +81-136-21-5253

BLASTRACK,

OGASAKA SKI

Whether you're after high-spec models for technical skiing, or just want to enjoy the snowy mountain to your heart's content, our latest all-mountain series model line-up has what you need. Let us introduce you to a new way of enjoying skiing.



Grand HIRAFU Rentals Gondola Shop

The Gondola Shop is on the firstfloor of the HIRAFU Gondola Sanroku Station. It offers an extensive selection of rental gear for skiers and snowboarders of all ages and skill levels, from beginners to experts. - Open: Dec. 1, 2018 - Apr. 7, 2019 - Hours: 8:00 - 17:00 (no more rentals after 16:00): For night skiing, we are open until 21:00 (no more rentals after 20:00) - Inquiries: Tel. +81-136-21-5253 *Please see our website for further information



- Snow Shoe Tour(Age 7+

- Snow Rambler Tour(Age 10+)

Kids Lessons

Private Lesson SKI SNOWBOARD Reservation required

Private lessons for small groups, starting from one

Nature Hiking Program Reservation required

- Kids Group Lessons(beginners, ages 4~5) - Kids private lesson (Ages 3~5)

n. Families and groups of friends are welcome.

SKI Reservation required

GOSNOW

Restaurants & Cafés

Rest House Ace Hill

Sancho Station

Location / Next to the Ace Quad Lift #2

*For night skiing, we are open until 15:30(last cal

Open/Nov. 23, 2018 - Mar. 31, 2019

Hours / 10:00 - 15:00 (lastcall)

Hours / 10:00 - 16:00 (last call)

Hours/Breakfast: 7:00 - 9:00 (last call), Lunch: 11:30 - 14:00 (last call), Dinner: 18:00 - 20:30 (last call)



Shokusai Hirafu Savor the freshest seafood from both the Sea of Japan and the Pacific Ocean. We also offer regional sake and shochu liquor rom throughout Japan, Location / Hotel Niseko Alpen Main Building 1st Floor Open/Lunch: Nov. 23, 2018 - May 6, 2019

Dinner: Nov. 23, 2018 - May 5, 2019 urs/Lunch: 11:30 - 14:00 (last call) Dinner: 18:00 - 21:00 (last call)



*For details such as respective facility opening season and hours, please check our website.

Sweets & Café Our café features a casual atmosphere

with sweeping views of Niseko's vibrant nature, perfect for relaxing over coffee or ice cream. Location / Hotel Niseko Alpen Main Building 1st Floor

Open / Nov. 23, 2018 - May 6, 2019 Hours / 9:00 - 17:00 (last call)

.Base Café Mountain Hut Café Location / Inside the King Bell Hut Open/Dec. 1, 2018 - Mar.31, 2019



1000m Hut Location / Next to the Ace Pair Lift #3 Open / Dec. 15, 2018 - Mar. 31, 2019 Hours / 10:00 - 15:30 (last call)



King Bell Hut Location / Next to the HIRAFU Gondola Sancho Station Open/Dec. 1, 2018 - May 6, 2019 Hours / 10:00 - 15:00 (last call) *For night skiing, we are open until 15:30 (last call)



Location /. Base(dot base) 2F Open/Nov. 23, 2018 - Mar. 31, 2019 Hours / 8:00 - 16:00 (last call)



HANAZONO 308 Location / HANAZONO Open/Dec. 1, 2018 - Mar. 31, 2019 Hours/Café: 9:00 - 17:00 (last call), Restaurant: 10:00 - 15:00 (last call)

Lift Ticket Price Chart

2018-2019 Winter Season Lift Ticket Price Chart	Regular Season Dec. 11, 2018 - Mar. 20, 20 Reduced-rate Season Nov. 23 - Dec. 10, 2018 Late Season Mar. 21 - Apr. 7, 2019 Final Season MApr. 8 - May 6, 2019
2018-2019	Regular Season Dec. 11, 2018 - Mar. 20, 20

						-
Ticket Type	Regular Season			Reduced-rate Season / Late Season		
	Adult	Ages7-12	Senior /Ages 13-15	Adult	Ages7-12	Senior /Ages 13-15
5-hour Pass	¥4,800	¥2,800	¥3,600	¥3,400	¥2,000	¥2,600
8-hour Pass	¥5,400	¥3,200	¥4,100		1	
Day Pass	¥5,900	¥3.600	¥4,500	¥4,100	¥2,400	¥3,100
2-day Pass	¥11,000	¥6,600	¥8,300	¥7,700	¥4,600	¥5,800
3-day Pass	¥16,000	¥9,600	¥12,000	¥11,200	¥6,700	¥8,400
4-day Pass	¥21,000	¥12,600	¥15,700	¥14,700	¥8,800	¥11,000
5-day Pass	¥26,000	¥15,600	¥19,400	¥18,200	¥10,900	¥13,600
Night-skiing Pass	¥2,700	¥1,600	¥2,000	<u> </u>	122 L	0000
Any 30-hour Pass	¥28,800					
Any 50-hour Pass	¥46,000					
2-week Pass	¥54,000 (valid for 14 days after issue, incl. night skiing)					
Season Pass	¥96,000	¥57,600	¥72,000	¥96,000	¥57,600	¥72,000
Night-skiing Season Pass	¥23,600 (16:30 to 20:30 during night skiing periods)					

Final Season Grand HIRAFU	Ticket Type	Adult	Ages 7-12	Senior / Ages 13-15
	5-hour Pass	¥3,000	¥1,600	¥2,200
Lift Tickets	Day Pass	¥3,400	¥2,000	¥2,500

Niseko All Mountain Lift Tickets						
Ticket Type	Re	gular Seaso	n	Reduced-rate Season / Late Season		
	Adult	Ages 7-12	Senior /Ages 13-15	Adult	Ages7-12	Senior /Ages 13-15
12 Point Ticket	¥4,200	¥3,100	¥3,700	¥4,200	¥3,100	¥3,700
Day Pass	¥7,400	¥4,500	¥5,600	¥5,100	¥3,100	¥3,900
2-day Pass	¥13,600	¥8,200	¥10,200	¥9,500	¥5,700	¥7,200
3-day Pass	¥19,800	¥11,900	¥14,900	¥13,900	¥8,300	¥10,500
4-day Pass	¥26,000	¥15,600	¥19,500	¥18,200	¥10,900	¥13,700
5-day Pass	¥32,200	¥19,300	¥24,200	¥22,600	¥13,500	¥17,000
6-day Pass	¥38,400	¥23,100	¥28,800	¥26,900	¥16,100	¥20,200
7-day Pass	¥44,600	¥26,800	¥33,500	¥31,200	¥18,700	¥23,400
Season Pass	¥115,600	¥69,300	¥86,700	¥115,600	¥69,300	¥86,700
Final Season Day Pass	2-21	-		¥3,800	¥3,100	¥3,800
Any 50-hour Pass	¥64,000 (valid during the entire season)					

The Nieseko All Mountain Lift Ticket is available in daily increments up to 18 days. - When purchasing a ticket, you must also pay a deposit of 1,000 yen, in addition to the actual ticket prices shown above. As the ticket is an C keycard, we will refund the deposit when you return the keycard. - 5 & 8-hour passes are valid for the respective period on the date of purchase starting from when the pass first goes through a lift gate. - Day passes are valid from the date of purchase until the close of the final day. - Night-sking passes are valid from 16:30 to 20:30 on the date of purchase. - Senior lift tickets are proof of their age (e.g. student identification or driver's license). - Children under elementary school age ride for free. However, they must be accompanied by an adult when purchasing the ticket and boarding the lift. Furthermore, a 1,000 yen deposit for the ticket is also required. - Lift ticket prices and types are subject to change during the season.

Hotel & Condminium



a perfect location surrounded by nature and a view Hotel Niseko Alpen of the Niseko mountain range,

204Aza Yamada, Kutchan-cho, Abuta-gun, Hokkaido JAPAN Tel. +81-136-22-1105 www.hotel-nisekoalpen.jj





A condominium located within the ski resort, offering stunning views of Mt. Yotei, listed as one of Japan's Hundred Famous Mountains. Come and spend a blissful time here connecting with nature.

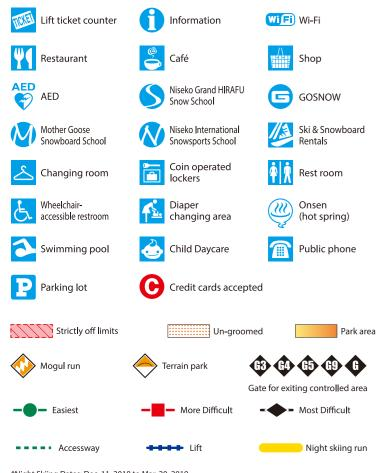
195-1, Aza-Yamada, Kutchan-cho, Abutagun, Hokkaido, Japan Tel. +81-136-23-1280 http://www.ayaniseko.com reservations@ayaniseko.com

*For details, please check our website

Area Information (HIRAFU·HANAZONO)



Altitude	lift top: 1,200m, base: 260		
Altitude differential	940m		
Total skiable distance	27,064m		
Longest skiable distance	5,600m		
Number of trails	30		
Beginner trails	11 (37%)		
ntermediate trails	12 (40%)		
Expert trails	7 (23%)		
Steepest incline	40°(Onsenzawa trail)		
Number of gondolas	1		
Lifts	single: 1, pair: 7, quad: 7		
Total throughput(people/hour))	24,097		



Night Skiing Dates: Dec. 11, 2018 to Mar. 20, 2019



Please give priority to beginners when using the slopes. Please ski or snowboard with caution for your surroundings and other slope users, and decrease your speed accordingly.



Strictly Off Lim

Niseko Grand HIRAFU .Base

•••• 🐴 🍣 🎦 🍋

Ace Family 🕑 Lift Ticket Sales

AYA NISEKO



Caution to Skiers

[Notice to people wishing to ski at this resort]

This ski resort applies the utmost effort to ensure everyone's safety. Please read and understand the following points, and abide by the separately specified "Ski Resort Code of Conduct" in order to avoid incidents. (Snowboarders, please replace "ski" with "snowboard").

1. Skiing is a dangerous activity and involves increased risks, specified below. As an individual, you need to exercise caution in order to avoid them.

(1) Risk of changes in weather conditions, e.g. snowfall, snowstorm, rain, fog

(2) Risk of changes in the terrain, e.g. cliffs, steep slopes, trenches, swamps

(3) Risk of changes in the snow quality or surface, e.g. deep snow, avalanches

(4) Risk of natural obstacles, e.g. trees, rocks, exposed ground, waterways

(5) Risk of collision with man-made objects such as lift facilities, buildings, snow vehicles

(6) Risks associated with use of the snow park

(7) Risk of excessive speed when skiing

(8) Risk of with falling over

(9) Risk of collision with other skiers

(10) Risk of fatigue, poor physical condition, consumption of alcohol or medicinal drugs (11) Risks associated with use of unsuitable equipment

2. If you intend to ski outside of the areas controlled by the ski resort, you must read and abide by the "Niseko Rules". Furthermore, you must understand that there is an additional risk due to natural obstacles that are within the controlled areas, but outside any marked trails. Proceed with caution and at your own

3. Parents and guardians: do not leave your children unattended.

4. The ski resort is not responsible for any incidents that occurred as a consequence of ignoring this notice.

If you do not consent to the above, you may not ski at this resort.

[Ski Resort Code of Conduct]

1. Do not injure or threaten others.

2. Control your speed and skiing style such that they are suitable to your personal ability and physical condition, as well as the condition of the terrain, snow and weather. You must be able to stop at any time to avoid danger

3. Do not disturb the passage of people in front of you.

4. You must keep a safe distance when overtaking.

 When pushing off, merging, or crossing a trail, look uphill and check that it is safe before proceeding.
 Do not sit in the middle of the trail. Do not stop in areas that are narrow or cannot be clearly seen from uphill. If you fall, you must quickly move away and not obstruct the trail.

. When climbing, walking or stopping, use the edges of the trail.

8. Your gear must be fitted with a device (e.g. brake or leash) to prevent runaway

9. You must not use the resort when it is closed due to e.g. bad weather conditions

10. You must abide by the notices on notice boards, signs, and public announcements, as well as the instructions of ski patrol or resort staff.

11. If you are involved in an incident, you must cooperate with the notification and rescue activities, and identify yourself, regardless of whether you're directly involved or a witness.

[Caution to Lift Users]

Your conduct affects your safety and the safety of other lift users. Using the lifts comes with duties and responsibilities. Be sure to abide by the following

When Boarding

Your conduct affects your safety and the safety of other lift users. Using the lifts comes with duties and responsibilities. Be sure to abide by the following.

. If you're unsure about how to use the lift, please ask a staff member

- 2. Wait for the lift at the "Board Here" location, with the tips of your skis or snowboard facing forward. 3. If you've failed to board, move away from the lift quickly.
- 4. If you're a skier, hold your stocks such that they don't interfere with the person next to you.
- 5. If you have a backpack, place it on your lap. Be mindful of any laces/straps on your gear or clothing.

6. If you're a snowboarder, make sure that the runaway leash is connected to one of your boots, and that the back of your free binding is folded down.

7. If you're boarding with a small child, you may not place them on your lap or your back. The child must wear a harness in order to board.

When Riding

1. Lower the safety bar, and sit back into the seat. 2. Refrain from the following when riding (1) Swinging the seat. (2) Jumping off the lift. 3) Engaging in horseplay or sitting facing backwards. 4) Hitting the lift pillars with your gear e.g. ski poles. 3. Do not jump off the lift even if it stops.

When Disembarking

 When approaching the station, prepare to disembark, and proceed straight ahead after disembarking.
 If you fail to disembark, stay on the lift. Please obey the instructions of staff.

[About Uncontrolled Areas]

If you plan on skiing in uncontrolled areas, you must read and abide by the "Niseko Rules". Proceed with caution and at your own risk

1.OFF LIMIT AREAS are strictly NO ENTRY - AT ALL TIMES.

2. Crossing boundary ropes is prohibited. Those who violate the rules may be refused from using all resorts facilities.

3.No safety control & no patrol beyond resort boundaries.

4.If the gates are CLOSED, do not exit into the terrain beyond.

5. Daily NISEKO AVALANCHE INFORMATION is OFFCIAL Niseko Rules information.

6.Search and Rescue effects WILL BE CHARGED for incidents outside resort boundaries.

Obey Ski patrol's instructions at all times.

8.Children under 12 must refrain from going out of bounds unless accompanied by a proficient adult leader. 9. Niseko Resorts, and the local community respect the freedom of mountain users and place a strong emphasis on THE STAFF USAGE of the mountain.

To contact ski patrol, ask at any lift or facility, or call +81-136-22-3760.